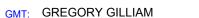


MONTHLY MEMBERSHIP PROGRESS REPORT

District 7 O

Results as of: 07/31/2018

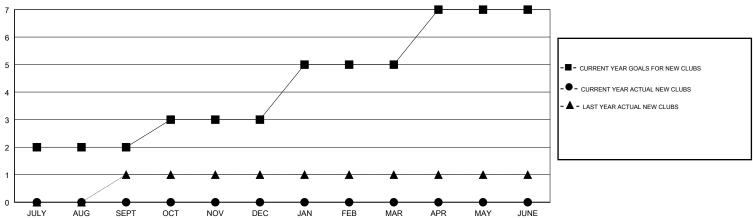


LOCATION ARKANSAS

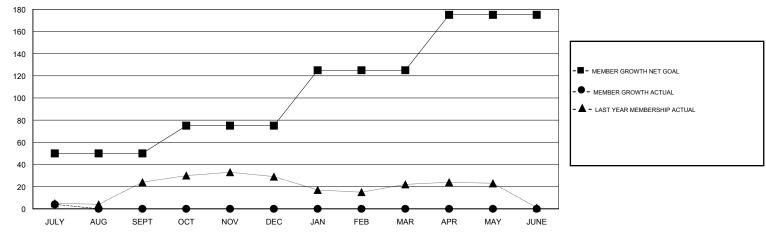
GMT CA

Clubs				Members				
RESULTS FOR 2018-2019				RESULTS FOR 2018-2019				
QUARTER	NEW CLUB GOAL	NEW CLUBS	DROPPED CLUBS	QUARTER	MEMBER GROWTH NET GOAL	MEMBER GROWTH ACTUAL	DROPPED MEMBERS ACTUAL (including transfers)	
JULY/AUG/SEPT	2	0	0	JULY/AUG/SEPT	50	14	9	
OCT/NOV/DEC	1	0	0	OCT/NOV/DEC	25	0	0	
JAN/FEB/MAR	2	0	0	JAN/FEB/MAR	50	0	0	
APR/MAY/JUNE	2	0	0	APR/MAY/JUNE	50	0	0	

GOALS AND ACTUAL NEW CLUBS CUMULATIVE



GOALS AND ACTUAL MEMBERS CUMULATIVE



DROPPED CLUBS: 0 DROPPED MEMBERS		4 CLUBS OF 28 ADDED 1 OR MORE NEW MEMBERS	GENDER DISTRIBUTION MALE 416 (64.20%) FEMALE 232 (35.80%) Women Percentage Fiscal Year Goal: 40%		
DECEASED	2	CLICK HERE FOR CUMULATIVE	TOTAL FAMILY UNIT MEMBERS		99
CLUB CANCELLED 0 OTHER 7 TOTAL 9		MEMBERSHIP DATA	FAMILY MEMBERS PAYING HALF DUES		51